



SPESO implantation at SOLEIL

Status of manufacturing

Transfer tool for the first grating

Proposal for gratings distributor

Schedule for the end of April

Conclusions and prospects



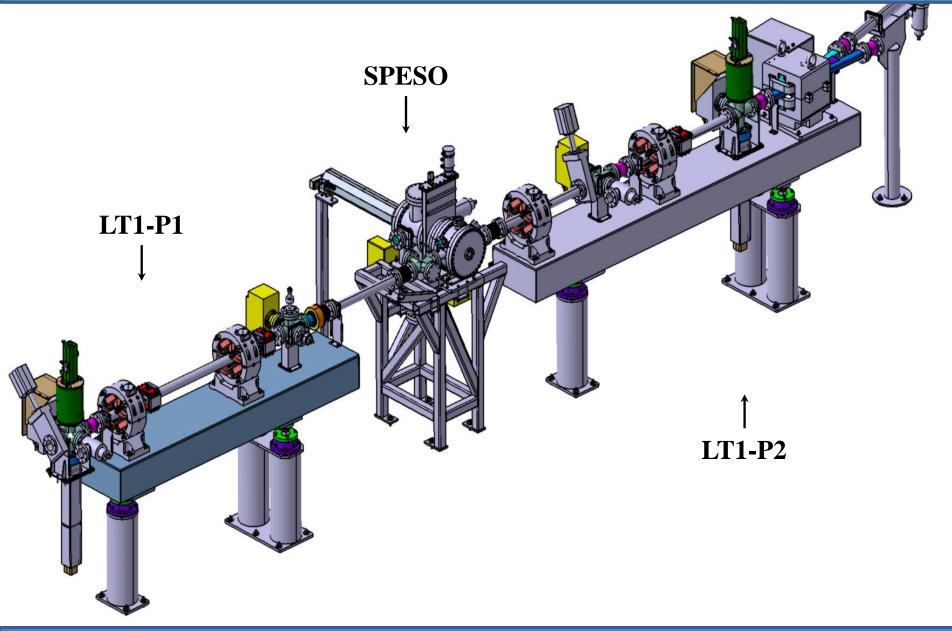


SPESO implantation at **SOLEIL**



ETALON – Implantation at SOLEIL

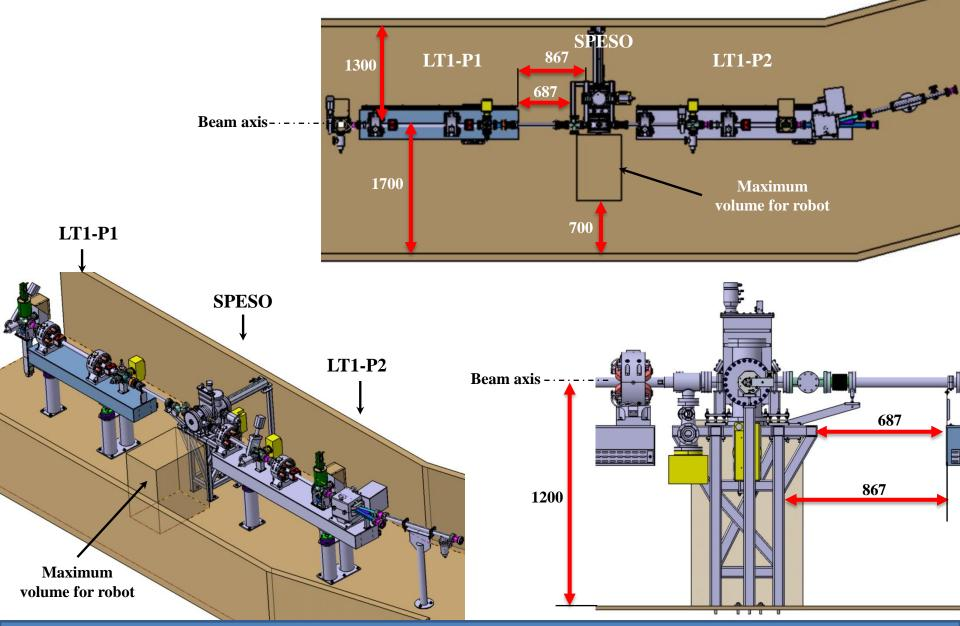








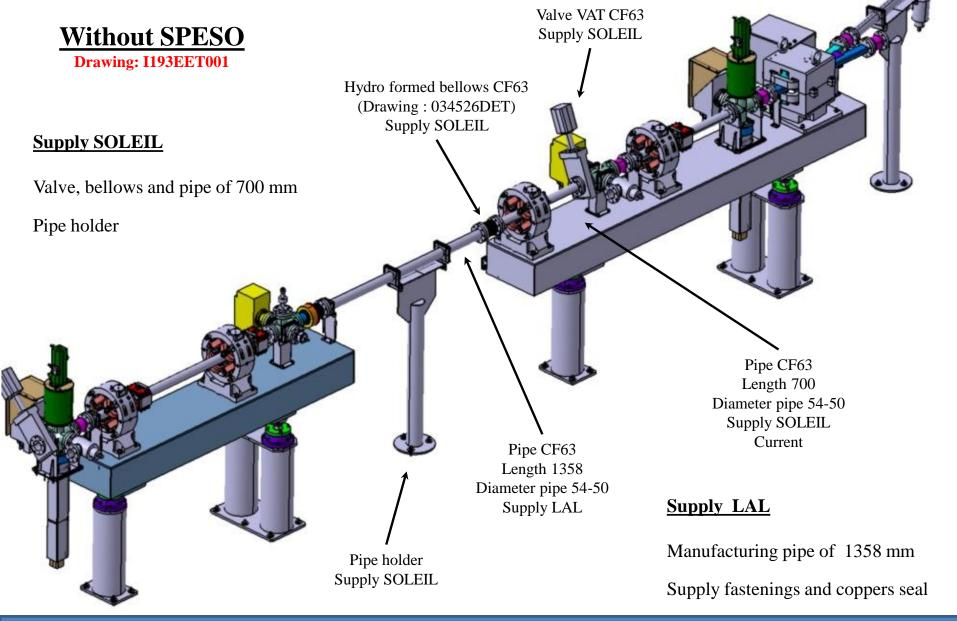
ETALON – Implantation at SOLEIL





ETALON – Implantation at SOLEIL







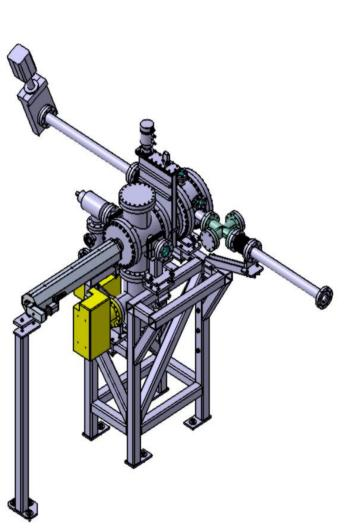


Status of manufacturing

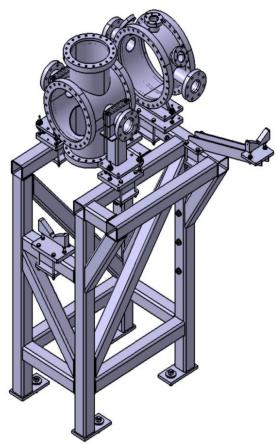


ETALON – Status of manufacturing

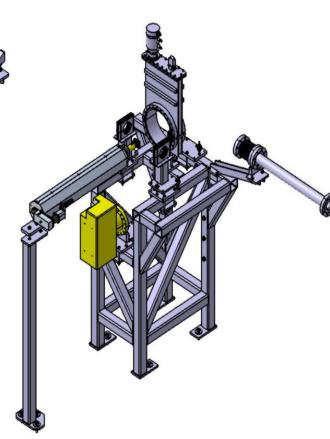




SPESO with the transfer tool



Two chambers are supported and with adjustable tilt CAV1 and CAV2

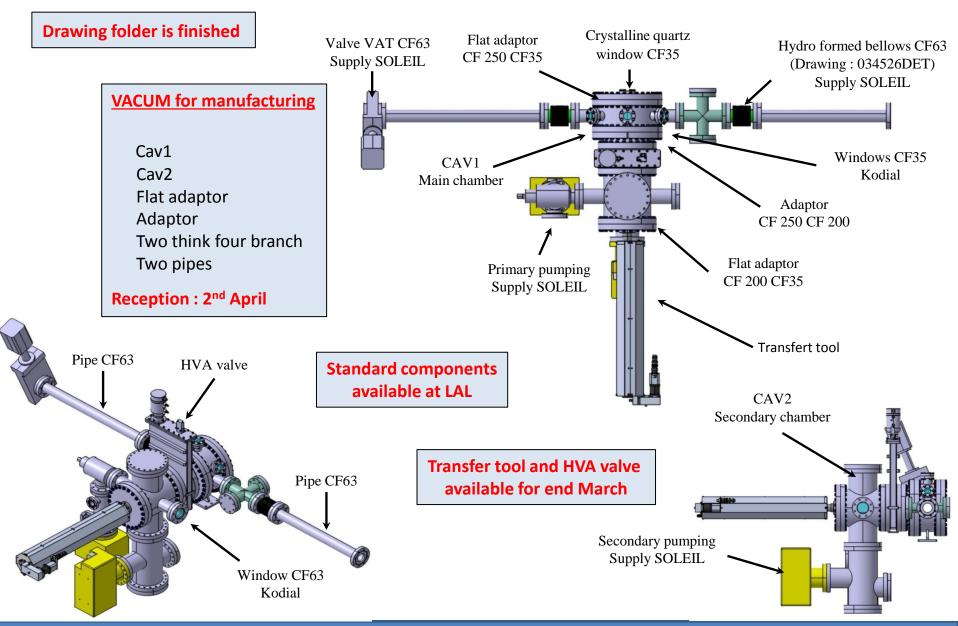


Transfer tool, pomp, valve HVA and bellows are supported





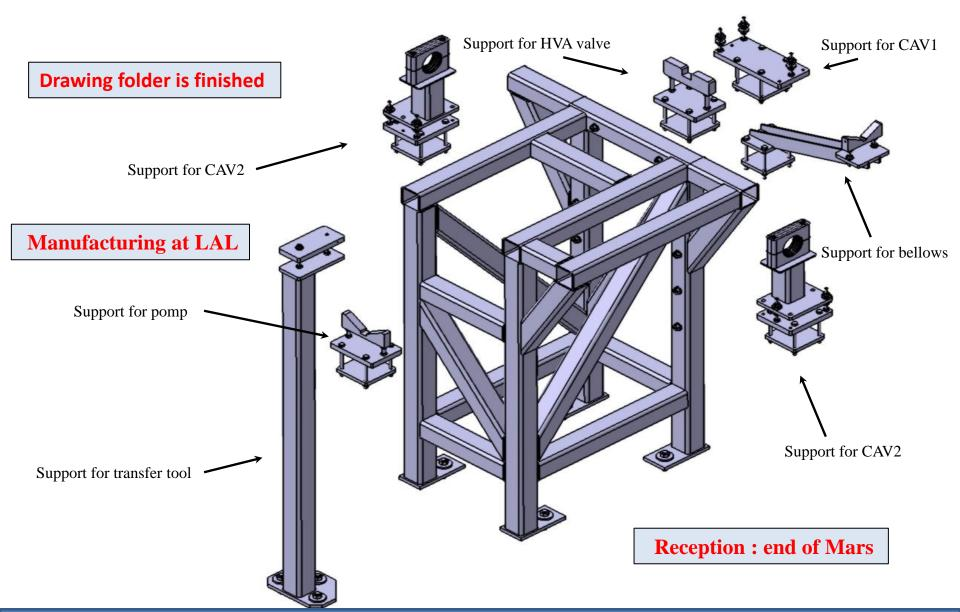
ETALON – Status of manufacturing





ETALON – Status of manufacturing







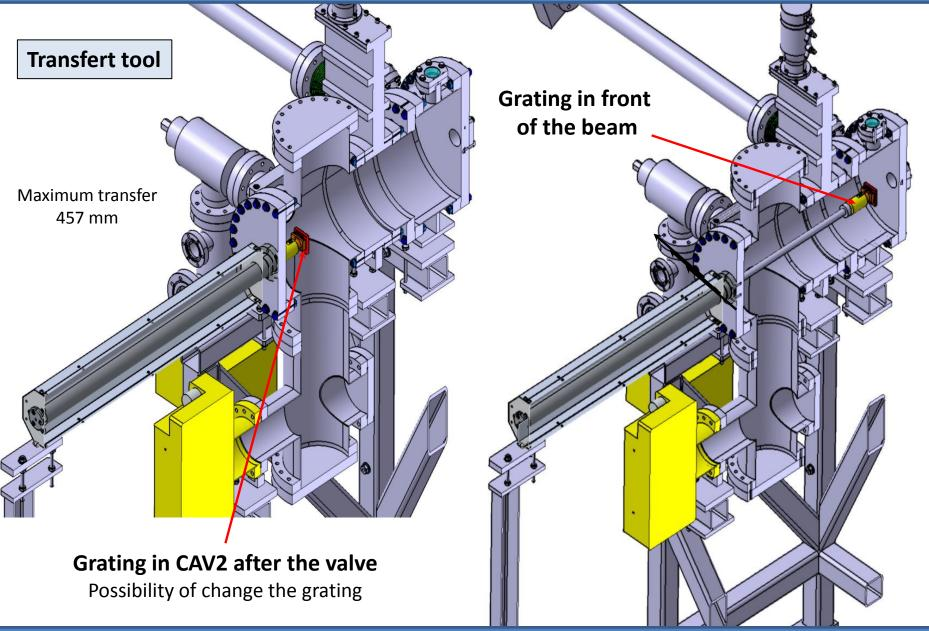


Transfer tool for the first grating





ETALON – Transfer tool for the first grating

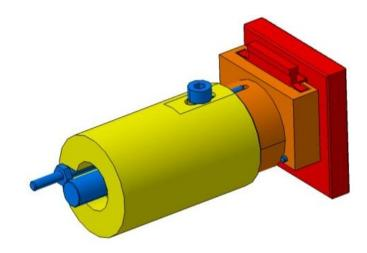




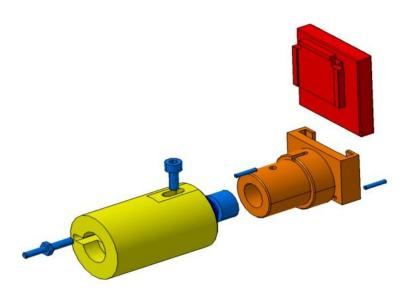
ETALON – Transfer tool for the first grating

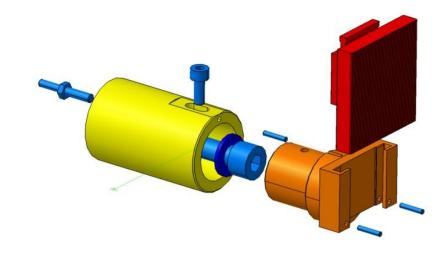


Proposal for fastening a gratings on transfer tool



Manufacturing of grating in workshop at LAL with wire cutting machine







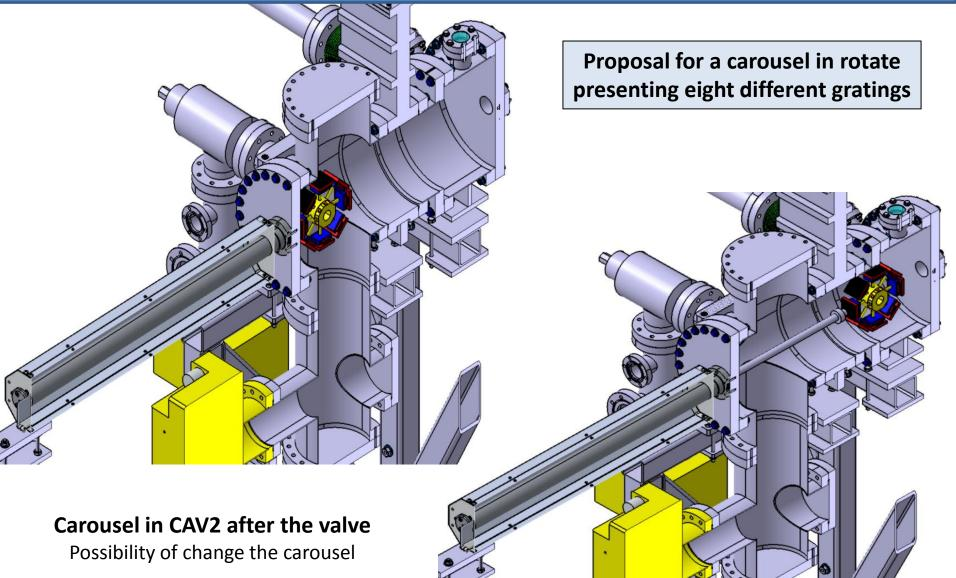


Proposal for gratings distributor



ETALON – Proposal for gratings distributor





Carousel in front of the beam





Schedule for the end of April

LABORATOIRE																																				-	فكاث	CENTRE DE LA R SCIENT	NATIONAL ICHERCHE FIQUE
DE LACCHINATUR LINEAIRE					E	TA	\L(۸C	J —	So	ch	ed	ul	e f	fo	r t	h	e (er	ıd	of	A	pi	ril													1	,	
Nom de la tâche	H	1/			18 M	ar 13				25	5 Mar	13				0	1 Av	r 13					08 A	vr 13			, ,			Avr 1			1/			22 Av			1/
	J	V	5	D	L	M	l J	V	5	DI	_ IVI	M	J	V	5	D	L	VI IN	VI J	l v	5	D	L	M	M	J	/ S	D	L	IVI	M	J	V	5	D	L	VI IN	/ J	V
⁻ Manufacturing	-				1																										, Ma	nufa	cturi	ing					
HVA valve					<u> </u>	<u> </u>	<u> </u>							HVA	valv	•																							
Transfer tool					<u> </u>	<u> </u>		<u> </u> 			<u> </u> 				<u> </u>		<u> </u>	<u> </u> 	<u> </u>						<u> </u>	<u> </u>		T			Trar	nsfer	tool						
Vacuum chamber					<u> </u>	<u> </u>		<u> </u> 			<u> </u> 						<u> </u>	<u> </u> 	<u> </u> 		V	cuur	n cha	mbe	r														
Supports	-				<u> </u>												<u> </u>	<u> </u>	<u> </u>		Su	pport	ts																
Standard elements	-				<u> </u>				Stan	dard (eleme	ents																											
Delivery ion pompe at LAL	-													De	elive	ry ioi	n pon	npe a	at LA	L																			
First assembly test at LAL	-																Fi	irst a:	ssem	ıbly t	est at	LAL			<u> </u>														
Delivery at SOLEIL	-																					D	elive	ry at	SOLE	IL 📥													
First test at SOLEIL																									Firs	st test	at SO	DLEIL					_						
Setting up at SOLEIL																															Sett	ing u	p at	SOLE	EIL 🚡	$\frac{\perp}{\top}$	$\frac{\perp}{\top}$	 	
End SPESO setting up	-																																	E	End SP	PESO	setti	ng up	
JENZER – March 2013										Coll	abo	orati	ior	me	eet	ing	E	ΓAL	10.	J	t															16	5		





Conclusions and prospects



Installation of a temporary system for the SP radiation detection Start of the first measurements for SPESO at May

Study and set up of cameras on windows

Study and set up of quartz on windows DN 250

Study and set up of a robot and filters for the SP radiation detection

Proposals for others gratings (geometry and fastening)

Proposals for others scenario for the gratings distribution
With a second transfert tool, for example